# At A Glance: RICHLAND COUNTY

Formed in 1785, Richland County is home to South Carolina's capital city, Columbia, and has become the entrepreneurial and legislative hub of the state. It's home to the University of South Carolina's main campus and Fort Jackson—the Army's largest and most active initial training base. Richland County's eclectic mix of industries, institutions of higher education, entrepreneurial spirit and diverse population make it an ideal location for businesses seeking a little bit of everything. With its location in the heart of South Carolina, you can access some of best logistics assets in the state within minutes.



## **INFRASTRUCTURE**

The Central SC Region is home to four major interstates, all easily accessible throughout the Region: I-20, I-26, I-77, I-95. These interstates make for smooth travel when commuting to the region's major airport and the state's major port.







Crossing through the county, these interstates provide a total of 39 interchanges, with I-77 providing a direct route to Charlotte, NC.



60 miles E



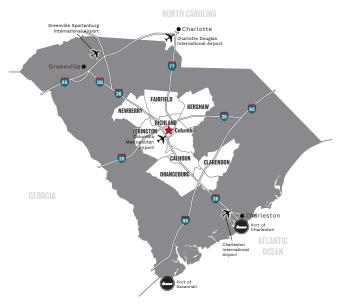
Columbia Metropolitan Alrport (CAE): 10 to 30 minute drive from most locations, it features a UPS air hub and Foreign Trade Zone 127; Jim Hamilton - L.B. Owens Airport (CUB): located within the county.



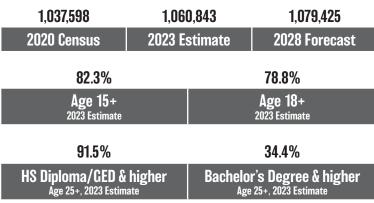
Port of Charleston: less than 60 minute drive; nationally recognized as one of the most efficient and effective ports. New Hugh Leatherman Terminal opened in 2021 to accomodate larger neo-Panamax vessels.



Rail system served by Norfolk Southern and CSX.



## 60-MINUTE DRIVE TIME POPULATION



Source: US Census Bureau, Census 2010 Summary File 1. Esri forecasts for 2022 and 2027.





### **EXISTING INDUSTRY**

INDUSTRIES



**HEALTH CARE &** SOCIAL ASSISTANCE



**PUBLIC** ADMINISTRATION



**COMPANY** 

AT&T

MUSC Health

Palmetto GBA

Truist Bank

Prisma Health Midlands

Allied Universal Security

AgFirst Farm Credit Bank

Teleperformance (TPUSA)

Westinghouse Electric

BlueCross BlueShield of SC

Trane - Columbia Center of Excellence

Colonial Life & Accident Insurance

FINANCE & INSURANCE



TRADE



EDUCATIONAL SERVICES



ACCOMMODATION & FOOD SERVICES



ADMINISTRATIVE & WASTE SERVICES















## Source: Central SC records and Reference USA





Source: Bureau of Labor Statistics. QCEW 2022

## **EMPLOYMENT: February 2024**

**Labor Force:** 205,273

**Unemployment Rate:** 3.60%

**Per Capita Income:** \$52,980



Source: US Bureau of Labor Statistics

## **DRIVE TIME LABOR FORCE**

TOP PRIVATE EMPLOYERS

**EMPLOYEES** 

15,000

10,998

2,100

1.625

1,345

1.300

1,200

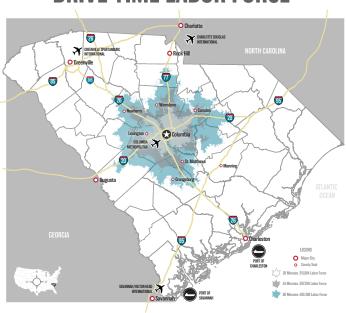
1.151

1,093

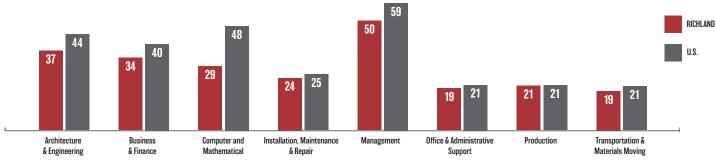
1.000

950

872



## **HOURLY WAGES FOR SELECT OCCUPATIONS**



Source: Lightcast, Occupation Table, Average Hourly Earnings, 2022-2023; wage values have been rounded to whole dollar



